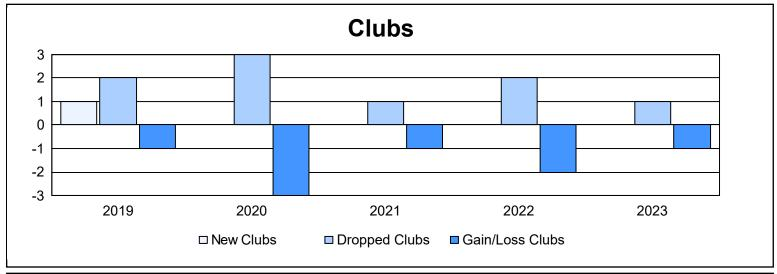
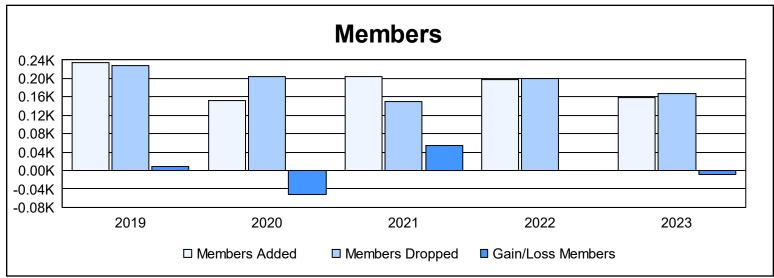
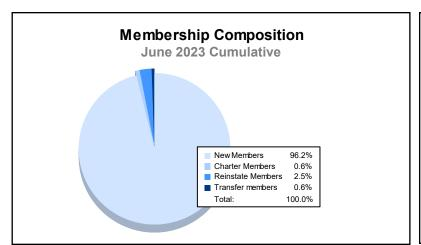
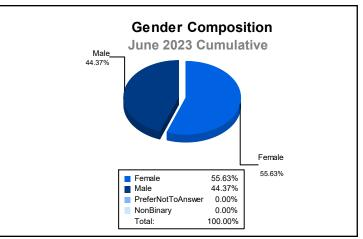
District 60 A As of June 2023 Cumulative

Year	New Clubs	Dropped Clubs	Gain/ Loss Clubs	New Members	Charter Members	Reinstate Members	Transfer Members	Total Member Added	Total Members Dropped	Gain/ Loss Members
2018-2019	1	2	-1	152	33	45	5	235	227	8
2019-2020	0	3	-3	127	1	5	19	152	205	-53
2020-2021	0	1	-1	161	12	21	10	204	150	54
2021-2022	0	2	-2	167	2	27	2	198	199	-1
2022-2023	0	1	-1	152	1	4	1	158	167	-9
Average	0	2	-2	152	10	20	7	189	190	0









MBR0065 Page 2 of 2 9/8/2023 4:12:17PM